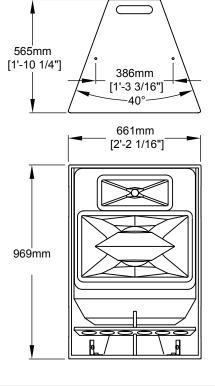
EVO6E

The Evolution 6E is a high intensity loudspeaker combining horn-loaded 15" mid-bass, 10" Funktion One signature mid-range and a 1.4" compression driver into a very compact enclosure offering class leading efficiency and performance. The Evo 6E has 50° nominal horizontal dispersion and physically arrays at 40°; two wide giving smooth coverage over 90°.

Perfect for all applications and genres of music, Evolution 6E systems offer state-of-the-art Funktion One sound quality. We recommend their use with F121, F221 or BR221 bass enclosures.



Appearance with grill similar to Evo7E overleaf



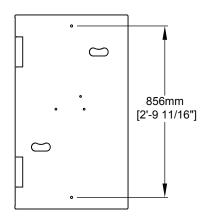
Features:

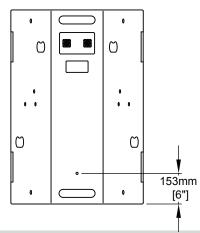
- Fully horn loaded for high efficiency
- Three-way (passive HF version also available)
- · Funktion-One designed drivers
- · Low weight Neodymium magnets throughout
- · Fitted with M10 flypoints
- · Optional Wheelboard
- · Optional foam-backed steel grill
- · Evo6EH and Evo6SH mid-high versions also available

Driver	Operating Band*	Sensitivity (1W at 1m)	Power (rms**)	Nominal Impedance
15"	50/80 - 200Hz	103dB	400W	8Ω
10"	200 - 4kHz	108dB	250W	16Ω
1.4"	4kHz - up	109dB	75W	32Ω
*				

^{*}Please check website for latest crossover settings

Frequency Response ±3dB: 55Hz - 18kHz
Weight (without wheelboard): 57kg (126lbs)
Nominal Dispersion: 50° Horizontal x 25° Vertical
Connectors: 2 x Speakon NL8
or EP6 option





^{**}AES rated